



NOTE: These specifications are subject to change without notice. Some of the equipment shown in the product photos are optional. Please contact your local MITSUBISHI FUSO dealer for detailed specifications and equipment available in your market.



**MITSUBISHI FUSO TRUCK & BUS CORPORATION** www.mitsubishi-fuso.com







## Lifetime Value, Longer Life

Lifetime value. Lower cost of operation is one important element. Another is longer vehicle life, so the profits keep rolling in. So, besides being fuel-efficient, our trucks and buses require less frequent maintenance. Comfortable and easier to drive and maintain, they reduce driver fatigue, making them safer as well. Built rugged and durable, they are backed by service and support second to none.

#### Economy

Performance, utility, longevity: Mitsubishi engines have it all. Smooth-shifting transmissions enhance fuel economy.

#### Design and Drivability

Aerodynamic contours increase fuel efficiency. Drivability and comfort keep drivers fresh and alert.



#### Service and Support

Easier, less frequent maintenance plus outstanding service mean more time on the road.

122222377777

**ENGINE / TRANSMISSION** 

## Solid investment with long-term value



#### Performance, efficiency, reliability

The power you need to handle a wide range of cargo applications. From fuel-efficient six-cylinder engines with torque optimized to improve handling and lower costs. Power delivered through smooth-shifting six-speed transmissions. Both built with the quality and reliability for which Mitsubishi FUSO is famous.

#### **Powered for profit**

These are engines to count on, with a solid reputation proven on roads worldwide. Their rugged reliability will keep your trucks on the road. Their versatility is second to none. And maintenance is easy when required.

#### FK 6D16-1A Engine

Piston displacement: 7.545L Max. output: 140kW(190PS)/2,900rpm Max. torque: 520N-m(53kgf-m)/1,400rpm







#### Delivered more smoothly

Built from aluminum, to disperse heat more efficiently and operate more quietly, these five or six speed transmissions have proven their value as smooth operators on roads around the world. INTERIOR

## Safer, Broader Perspective





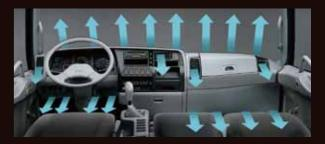
#### **Comfort and convenience for greater safety**

Is this a truck, or a passenger car? It's a truck with the comfort and amenities you expect from a passenger car. Why? Because a driver who can comfortably see more of the road around him and remains fresher and more alert can drive more safely. Ensuring delivery, which is better for business. And lowering the frequency of accidents, which is good for everybody.

Tiltable, telescoping steering wheel Easy to adjust to the distance and angle most comfortable for the driver.



Lots of convenient storage No more distracted driving while reaching at awkward angles.



Better distributed air conditioning More and more widely distributed vents eliminate hot and cold spots.



#### Three-point ELR seatbelts (Option)

Automatically activated to grip firmly in case of sudden stops or collisions.

MAINTENANCE

# Simple is best for trucks driving profit





#### Easy access makes maintenance simpler

Just press to open. This front panel provides easy access to the windshield wiper fluid and clutch fluid ports, wiper motor and links, air filter, and radiator reservoir tank. Routine maintenance has never been simpler.



**Tiltable cab** The cab tilts forward, providing easy access to engine and power train.




Rust-resistant electroplated undercoating

The electroplated undercoating resists rust and keeps this cab looking beautiful.




\*On vehicle specially equipped for photograph

## Note these important details



**Rugged and easy to customize** Build to last, this tough, durable chassis is built with no protruding parts to simplify installing the body of your choice.



3 Front pillar grip

*Easy in, easy out* With the features listed above, comfort begins before sitting down.



**Panoramic visibility** The big, broad windshield and carefully designed mirror make it easy for the driver to see what is happening around him.



**To be seen and be safe (Option)** Fog lamps improve safety by making the truck more visible in fog, rain or snow.



Versatile medium-duty truck with 11-ton G.V.W. Ideal for a wide range of applications.



MODEL	WHEELBASE	G.V.W.	EN
FK617FHL	3,700 mm	11,000 kg	6D1 140 kW 520 N·m
FK617HHR	4,160 mm		
FK617HHL			
FK617KHL	4,760 mm		

M050S6 5-speed transmission available as option.



Heavy duty capacity (14 –15.1 ton G.V.W.) with medium-duty handling and driveability.



MODEL	WHEELBASE	G.V.W.	EN
FM617HHR	4,280 mm		
FM617HHL		14,030 kg	140 kW 520 N∙n
FM617JHL	4,620 mm		
FM617LHR	5,080 mm		
FM657FDR	3,680 mm	15,100 kg	
FM657FDL			
FM657HL	4,280 mm		
FM657LR	5,080 mm		
FM657LL			
FM657ML	5,550 mm		
<u> </u>			

## **Great quality, great support**





**Here when you need us** Mitsubishi FUSO dealers are staffed with highly qualified technicians.



**Ready to meet any test** Mitsubishi FUSO vehicle designs are rigorously tested, on the road as well as on our state-of-the art test track.



#### **Quality gates**

No Mitsubishi FUSO truck is delivered to customers without first passing through 11 quality validation gates that are integral parts of the FUSO Product Development System.



#### Accept no substitutes

Only genuine Mitsubishi FUSO parts are designed and built to the strict quality standards required for best performance.



### WE **PROMISE**

**To keep your trucks delivering value** Every Mitsubishi FUSO vehicle comes with a list of eight promises to provide the world-class service you need. Promises made, promises kept.

#### MITSUBISHI FUSO GENUINE SERVICE

#### **Quick and reliable service**

No one in the world understands our vehicles better than our carefully trained technicians. No one can detect and solve problems more quickly and reliably.





All for you

FR

Every Mitsubishi FUSO truck and bus embodies one simple proposition — All for you. So every step of the way from design to manufacturing to maintenance and support, we are constantly thinking about you, our customer, and your needs. Lower cost of operation? Of course. But lower cost alone doesn't make a solid investment. So we build every vehicle to be comfortable and easy to drive. Rugged and reliable, too, to deliver the long-term performance that increases lifetime value. We not only make them easy to maintain, we built them to need less frequent maintenance, and invest in training expert technicians to provide support when you need it. We are always thinking, what could be better for our customer? We do it all for you.

120 42

121

FP